#### 2021 heat season: *CPC forecasts, NWS heat advisories and met observations*

Evan M Oswald (CPC/Innovim)

Jon Gottschalck (CPC/NOAA)

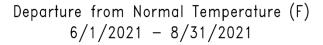
10/27/21

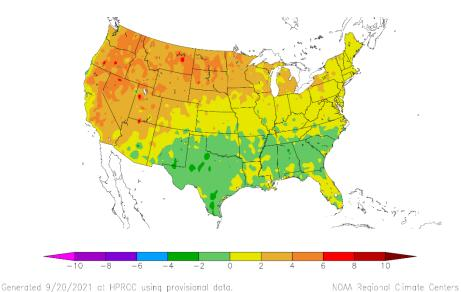






# 2021 heat season synopsis





# Extreme Heat Melts Streetcar Cable in Portland, Service Suspended for Days

BY **Z0E KALEN HILL** ON 6/28/21 AT 2:52 PM EDT

Newsweek.com

July 12, 2021 9:45 AM EDT Last Updated 4 months

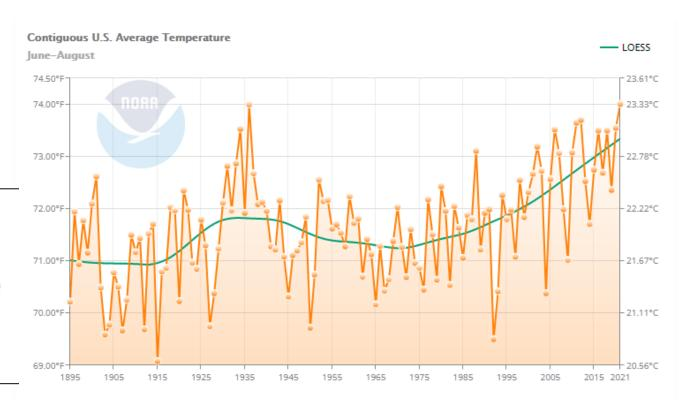
Reuters.com

6 minute read

#### **United States**

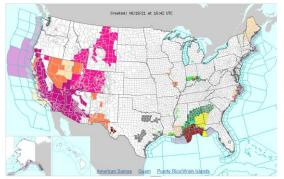
'Wither away and die:' U.S. Pacific Northwest heat wave bakes wheat, fruit crops

By Julie Ingwersen

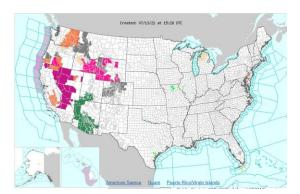


# 2021 Heat in West/Northwest recap















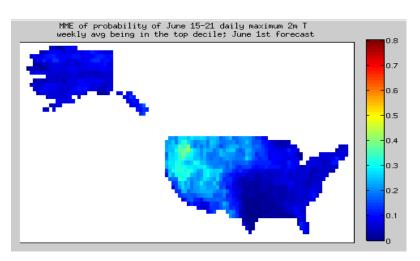


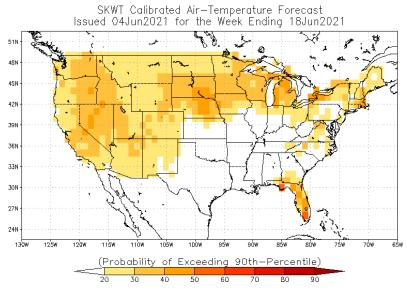


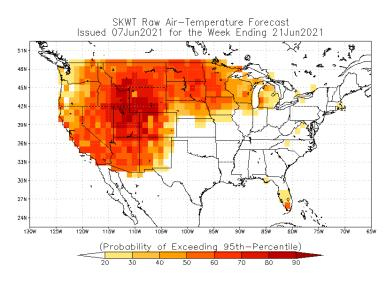
Heat in	Northern P	lains + Wes	tern US
28-May	24-Jun	12-Jul	1-Aug
29-May	25-Jun	13-Jul	2-Aug
30-May	26-Jun		3-Aug
1-Jun	27-Jun	16-Jul	4-Aug
2-Jun	28-Jun	17-Jul	
3-Jun	29-Jun	18-Jul	10-Aug
	30-Jun	19-Jul	11-Aug
13-Jun	1-Jul	20-Jul	12-Aug
14-Jun	2-Jul	21-Jul	13-Aug
15-Jun	3-Jul	22-Jul	14-Aug
16-Jun	4-Jul		15-Aug
17-Jun	5-Jul	24-Jul	16-Aug
18-Jun	6-Jul	25-Jul	***
19-Jun	7-Jul	26-Jul	28-Aug
20-Jun	8-Jul	27-Jul	29-Aug
21-Jun	9-Jul	28-Jul	MS dans the
22-Jun*	10-Jul	29-Jul	
23-Jun*	11-Jul	30-Jul	
* hot temperatures but no heat advisory			

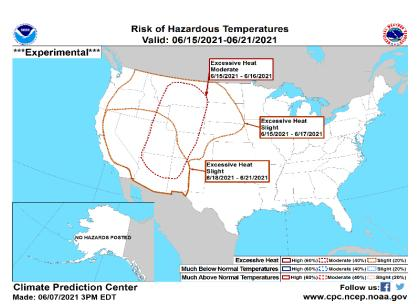
<sup>\*</sup> hot temperatures but no heat advisory

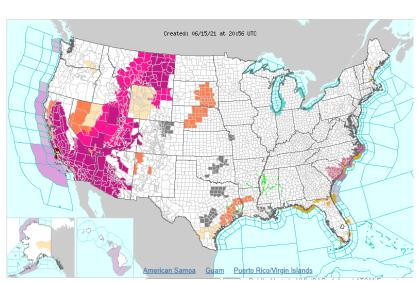
# Forecasting the onset: the June 13-July 13 episode

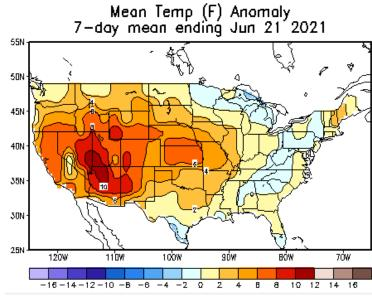




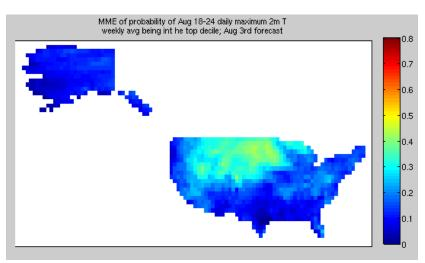


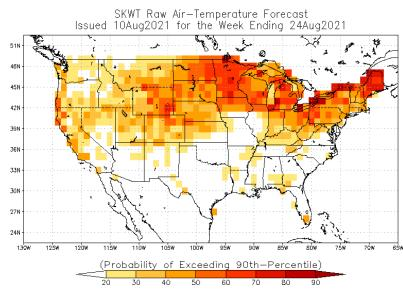


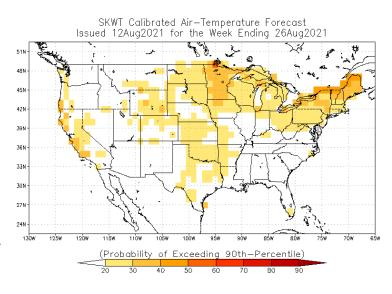


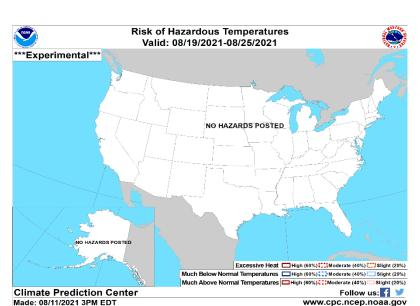


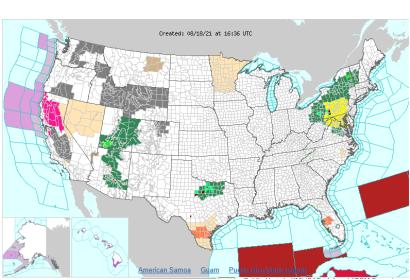
# Forecasting no heat: the Aug 17- Aug 27 non-episode

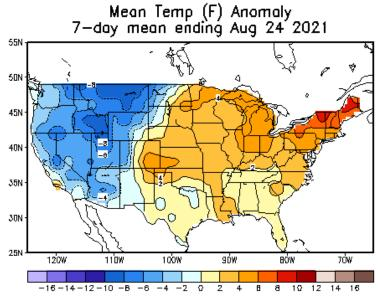












### Quantified skill: Skillscores of wk 3-4 forecast tools

Realtime forecasts of having 3 or more days in the week 3-4 period With 3 or more dates with the daily mean reaching the 92.5<sup>th</sup> percentile

May 1-Sep 15<sup>th</sup>, 2021. US (incl AK)

	AUC-ROC (0.5->1)	Max. Sedi (0->1)
CFS (dynamical)	0.61-0.62 (22- 24%)	0.27-0.31 (27-31%)
GEFSv12 (dynamical)	0.66-0.72 (32- 44%)	0.32-0.48 (32-48%)
ECMWF (dynamical)	0.62-0.65 (24- 30%)	0.32-0.33 (32-33%)
Soil Moisture	0.64-0.66 (28-	0.24-0.28 (24-28%)

# Physical mechanism behind 2021 heat wave:

### Circumglobal wavenumber 4 pattern

