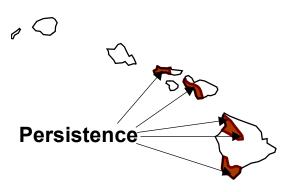


U.S. Seasonal Drought Outlook Drought Tendency During the Valid Period



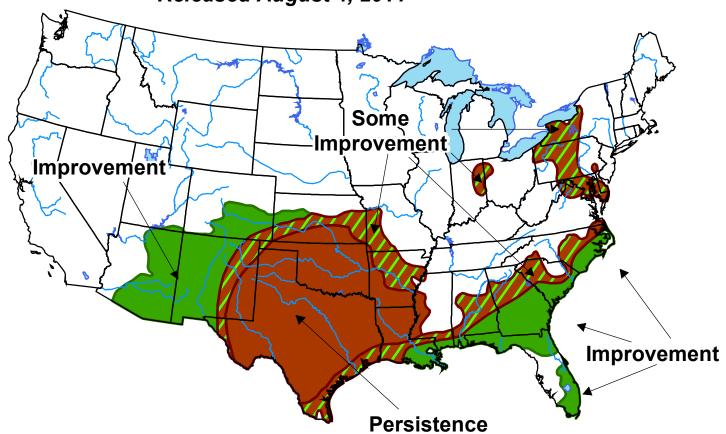
Valid August 4, 2011 - October 31, 2011 Released August 4, 2011



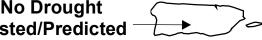


KEY:

- Drought to persist or intensify
- **Drought ongoing, some** improvement
- Drought likely to improve, impacts ease
- **Drought development** likely







Depicts large-scale trends based on subjectively derived probabilities guided by short- and long-range statistical and dynamical forecasts. Short-term events -- such as individual storms -- cannot be accurately forecast more than a few days in advance. Use caution for applications -- such as crops -- that can be affected by such events. "Ongoing" drought areas are approximated from the Drought Monitor (D1 to D4 intensity). For weekly drought updates, see the latest U.S. Drought Monitor. NOTE: the green improvement areas imply at least a 1-category improvement in the Drought Monitor intensity levels, but do not necessarily imply drought elimination.